

Mini-Spot-LP

Features:

- *Powerful spot with low compact fixture
- *Easy installation from below (Perfect for shelf lighting)
- *Angle adjustable (Max tilt angle 45°)



Specification:

Model: Mini-Spot-LP

Size: 31.3mm(Dia.)(1.23") x 21mm(H)(0.83")

LED Quantity: 1 per fixture

Power Consumption: 2W per fixture **Output Lumen**: 140lm per fixture

Input Voltage: 12 VDC

LED Types: SMT LED

CRI: >90

Available Color (K): 2700, 3000, 3500, 4000 **Lens:** 18°, 26°, 54° (Available upon request)

Tilt Angle: 45°(Max)

Dimmable: Yes Cooling: Heat sink

Suggested Room Temperature: 0°~40°C Suggested Room Humidity: 20~80%

Application: Interior use only

Installed Image



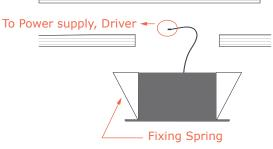


*Straight down beam

*Angled beam

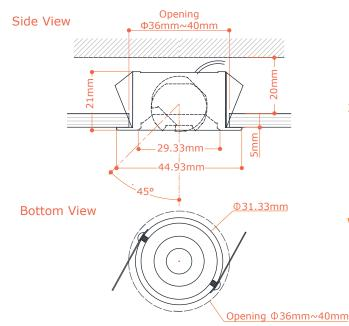
Installation:

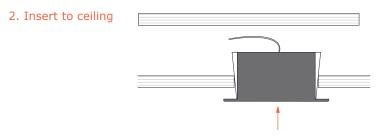
1. Connect to Power



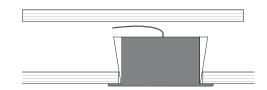
IES File: Available upon request **Diagram**: Available upon request

Dimension:

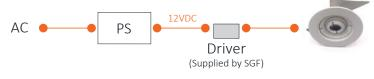




3. Push in and fix



Wiring:



© Copyright 2021 SGF Associates, Inc.